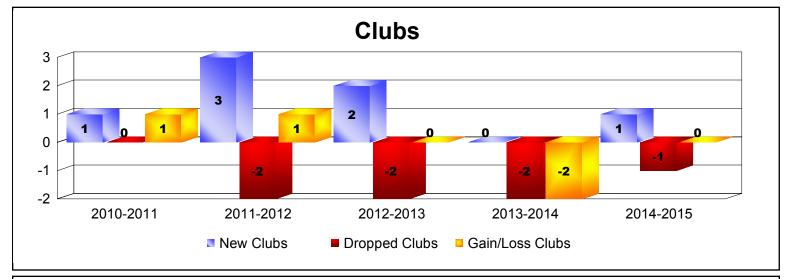
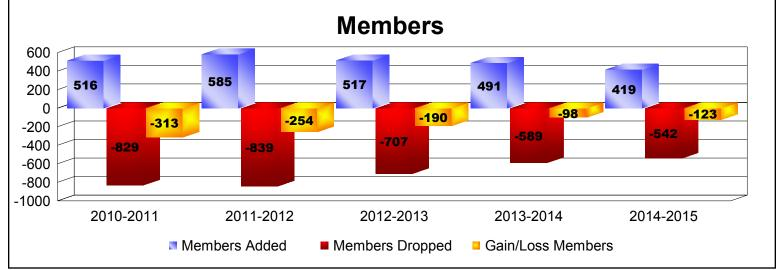
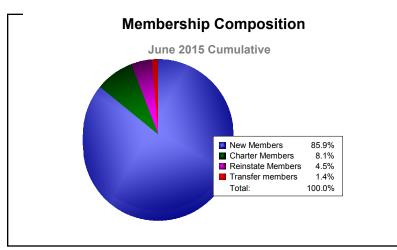
District 354 F

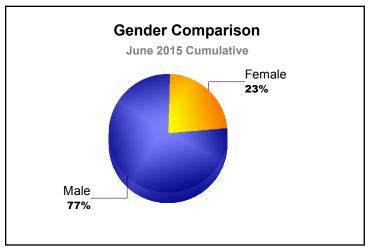
As of June 2015 Cumulative

Year	New Clubs	Dropped Clubs	Gain/ Loss Clubs	New Members	Charter Members	Reinstate Members	Transfer Members	Total Member Added	Total Members Dropped	Gain/ Loss Members
2010-2011	1	0	1	468	22	22	4	516	-829	-313
2011-2012	3	-2	1	442	99	15	29	585	-839	-254
2012-2013	2	-2	0	425	46	28	18	517	-707	-190
2013-2014	0	-2	-2	443	5	27	16	491	-589	-98
2014-2015	1	-1	0	360	34	19	6	419	-542	-123
Average	1	-1	0	428	41	22	15	506	-701	-196









MBR0065 Page 1 of 1 7/23/2015 9:10:14AM